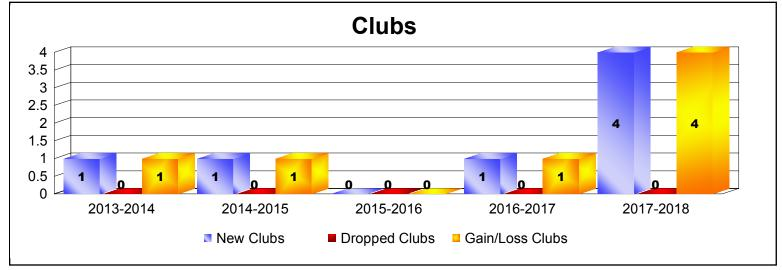
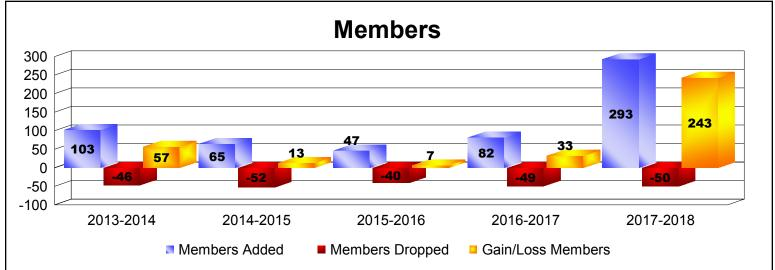
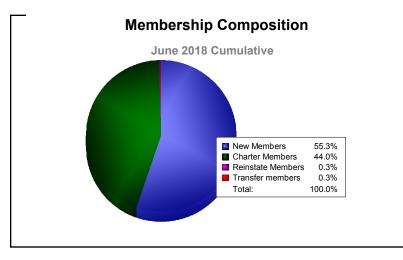
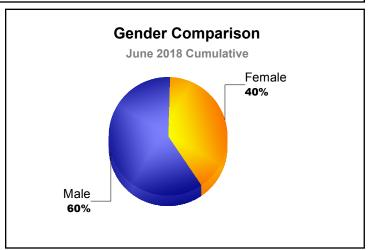
District 418 As of June 2018 Cumulative

Year	New Clubs	Dropped Clubs	Gain/ Loss Clubs	New Members	Charter Members	Reinstate Members	Transfer Members	Total Member Added	Total Members Dropped	Gain/ Loss Members
2013-2014	1	0	1	67	33	3	0	103	-46	57
2014-2015	1	0	1	31	30	1	3	65	-52	13
2015-2016	0	0	0	42	2	3	0	47	-40	7
2016-2017	1	0	1	53	27	1	1	82	-49	33
2017-2018	4	0	4	162	129	1	1	293	-50	243
Average	1	0	1	71	44	2	1	118	-47	71









MBR0065 Page 1 of 1 8/27/2018 9:26:36AM